# NT24k®-10FX2-POE Industrial PoE+ Switch

N-Tron® Networking Series



# **Industrial Managed Gigabit PoE+ Ethernet Switch**

Red Lion's N-Tron® series NT24k®-10FX2-POE compact managed Gigabit Ethernet switch features eight 10/100/1000Base-T(X) ports with PoE+ and two 100Base-FX fiber ports with SC or ST connectors, providing a robust solution for transmitting power and data to equipment in harsh environments.

The NT24k-10FX2-POE managed switch features 10 ports (eight Gigabit IEEE 802.3af/at Power over Ethernet Plus (PoE+) ports and two 100Base-FX fiber ports) and is housed in a compact, hardened metal DIN-rail enclosure with redundant 22-49 VDC power inputs. Designed to handle the most demanding environments, the NT24k-10FX2-POE provides up to 30 Watts of power per port, high shock and vibration ratings and a wide -40° to 80°C operating temperature range.



# **APPLICATIONS**

- > Alternative Energy
- > Manufacturing
- Oil & Gas
- Transportation
- Water/Wastewater

# **PRODUCT HIGHLIGHTS**

- > IEEE 802.3af/at PoE+ Output
- > Smart Plug-and-Play Operation
- > 22 to 49 VDC Redundant Power Inputs
- > -40° to 80°C Wide Operating Temperature
- > Robust Remote Monitoring
- > N-Ring™ & N-Link Network Ring Technology

# **IEEE 1588v2 PTP OPTIONS**

- **Boundary Clock**
- Transparent Clock

IEEE 1588v2 applications include

- Coordinated motion control
- Time-stamped data logging
- Time-stamped fault detection

PTP Models & Upgrade Kit Available

# **FEATURES & BENEFITS**

- > 10 Copper and Fiber Ports
  - Eight 10/100/1000Base-T(X) copper ports. supporting PoE+ on each port
  - Two 100Base-FX ports with SC/ST connectors
- > Redundant 22 to 49 VDC Power Inputs
  - Boosts power to meet PoE+ output requirements
- > IEEE 802.3af/at PoE Output
  - Supports PoE+ output on all copper ports simultaneously
- > Extended Environmental Specifications
  - -40° to 80°C operating temperature range
  - > 2M hours MTBF
  - UL/cUL: Class I, Div. 2 Groups A, B, C and D
- > Plug-and-Play Operation:
  - IGMP auto-configuration
  - MDIX auto-sensing cable
  - Simple network ring configuration
  - Backup and restore via recovery card or XML

- > Fully Managed Features Include:
  - SSH/SSL/HTTPS
  - SNMP v1, v2, v3
  - Web browser management
  - Detailed ring map and fault location charting
  - RSTP 802.1d, 802.1w, 802.1D
  - Trunking and port mirroring
  - 802.1Q tag VLAN and port VLAN
  - IEEE 802.1x with RADIUS remote server authentication
  - DHCP Server, Option 82 relay, Option 61, IP fallback
  - Port Security MAC address based
  - 802.1p QoS, port QoS and DSCP
  - Event Log/Syslog
  - SNTP (Simple Network Time Protocol)
  - IEEE 1588v2 (PTP) models available
  - Multi-Member N-Ring<sup>™</sup> technology with ~30ms healing
  - N-Link redundant ring technology
  - N-View<sup>™</sup> monitoring technology
  - EtherNet/IP<sup>™</sup> CIP<sup>™</sup> messaging
  - 802.1AB-2005 LLDP (Link Layer Discovery Protocol)



















# ▶▶▶ NT24k-10FX2-POE Specifications

## **SWITCH PROPERTIES**

Operation: Managed

Number of MAC Addresses: 16,000

IEEE Compliant: 802.3, 802.3u, 802.3ab, 802.3x, 802.3af/at,

802.1d/D/w, 802.1p, 802.1Q, 802.1x IEEE 1588v2 Software-Based Option

Latency (Typical):1.6 µs

Switching Method: Store-and-Forward

Supports 30 Watts per Port (25.5 Watts at the PD)

LED Status Indicators Configurable Alarm Contact Onboard Temperature Sensor Supports Full/Half Duplex Operation Maximum Throughput: Up to 16.4 Gb/s MDIX Auto Sensing Cable Auto Sensing Speed and Flow Control

Communications: Full Wire Speed MTBF: >2 million hours

Jumbo Frame Support

#### **POWER INPUT**

Input Voltage: 22-49 VDC

Steady Input Current: 11.24 A @ 24 VDC Inrush: 60.8 A / .2 ms @ 24 VDC

BTU/HR: 122

# **POWER OVER ETHERNET**

PoE Standard: IEEE 802.3af/at Gigabit PSE

PoE Output Power: 57 VDC / 30 Watts Output (25.5 W at PD)

Power Pin Assignment: Pins 1/2 (-), Pins 3/6 (+)

PSE Type: Type 2

## **CONNECTORS**

10/100/1000BaseT: Eight (8) RJ-45 ports ESD and surge protection diodes on all copper ports 100BaseFX: Two (2) ST or SC duplex fiber ports Configuration Port: One (1) USB Type B

# **NETWORK MEDIA**

10BaseT: ≥ Cat3 cable 100BaseTX: ≥ Cat5 cable 1000BaseT: ≥ Cat5e cable

100BaseFX Multimode: 50-62.5/125 µm 100BaseFX Singlemode: 7-10/125 μm

## **RECOMMENDED WIRING CLEARANCE**

Front: 4" (10.16 cm) Top: 4" (10.16 cm)

## **ENVIRONMENTAL**

Operating Temperature: -40°C to 80°C Storage Temperature: -40°C to 85°C

Operating Humidity: 10% to 95% (non condensing)

Operating Altitude: 0 to 10,000 ft.

Shock: 200 g @ 10 ms (bulkhead mounted)

Vibration: 50 g @ 5-200 Hz, Triaxial (bulkhead mounted)

# **CERTIFICATION & COMPLIANCE**

Product Safety:

ANSI/ISA 12.12.01-2013 Class I and II, Div. 2 and Class III, Div. 1 and

2, Groups A, B, C and D Hazardous Locations

UL508 Industrial Control Equipment

CAN/CSA-C22.2 No. 213-M1987 Class I Div. 2 Hazardous Locations CAN/CSA-C22.2 No. 14-M1987 Industrial Control Equipment

FCC Title 47, Part 15, Radio Frequency Devices, Subpart B ANSI C63.4-2009; Industry Canada ICES-003, EN 55011; EN 61000-6-4,

EN 61000-3-2, EN61000-3-3, EN 55032

Immunity:

EN 55024. EN 61000-6-2: IEC 61000-4-2 (ESD): IEC 61000-4-3 (RFAM); IEC 61000-4-4 (EFT); IEC 61000-4-5 (SURGE); IEC 61000-4-6 (RFCM); IEC 61000-4-8 (PFMF); IEC 61000-4-11 (VDI)

Rail:

EN 50155, EN 50121 and EN 61373

Designed to Comply with:

IEEE 1613 (Electric Utility Substations), NEMA TS1/TS2 (Traffic Control)

ABS Type Approval for Shipboard Applications; EMC Directive 2014/30/EU; LV Directive 2014/35/EU GOST-R, RoHS Compliant

## **MECHANICAL**

Case Dimensions:

Height: 5.88" (14.92 cm) Width: 4.28" (10.88 cm) Depth: 5.54" (14.07 cm) Weight: 3.23 lbs (1.46 kg) Mount: DIN Rail 35 mm

3 Years on Design and Manufacturing Defects

# ▶▶▶ NT24k-10FX2-POE Specifications

# FIBER TRANSCEIVER CHARACTERISTICS

Fiber Mode	MM	SM	SM	SM
Fiber Length*	2 km	15 km	40 km	80 km
TX Power Min	-19 dBm	-15 dBm	-5 dBm	-5 dBm
RX Sensitivity Max	-31 dBm	-31 dBm	-34 dBm	-34 dBm
Wavelength	1310 nm	1310 nm	1310 nm	1550 nm

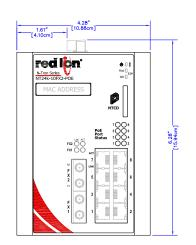
<sup>\*</sup> Fiber Length distances represent typical performance. Link budgets should be evaluated based on specific application conditions.

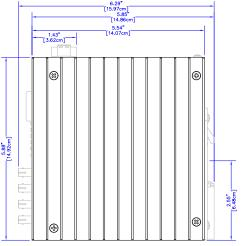
# **ORDERING GUIDE**

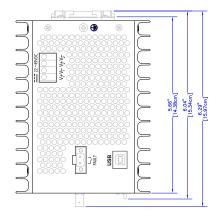
PART NUMBER	DESCRIPTION
NT24K-10FX2-XX-POE	10-Port Gigabit Managed POE+ Industrial Ethernet Switch (8 10/100/1000BaseT, 2 100BaseFX, multimode 2km ports)
NT24K-10FX2-XX-POE-PT	10-Port Gigabit Managed POE+ Industrial Ethernet Switch (8 10/100/1000BaseT, 2 100BaseFX, multimode 2km ports), PTP Enabled
NT24K-10FXE2-XX-YY-POE	10-Port Gigabit Managed POE+ Industrial Ethernet Switch (8 10/100/1000BaseT, 2 100BaseFX, singlemode ports)
NT24K-10FXE2-XX-YY-POE -PT	10-Port Gigabit Managed POE+ Industrial Ethernet Switch (8 10/100/1000BaseT, 2 100BaseFX, singlemode ports), PTP Enabled
NTCD-CFG	NT24k Configuration Recovery Device
NTPS-24-20	DIN-Rail Power Supply, 20 Amp @ 24VDC
NTPS-48-10	DIN-Rail Power Supply, 10 Amp @ 48VDC
NT24K-NM-PMK	NT24k Non-Modular Panel Mount Kit
NT24K-KIT-PTP	NT24k Upgrade License to Enabled IEEE 1588/PTP on Non-PT NT24k Switches

Where XX=ST or SC connector Where YY=15, 40, or 80

# **DIMENSIONS**







All specifications are subject to change. Consult the company website for more information.

