
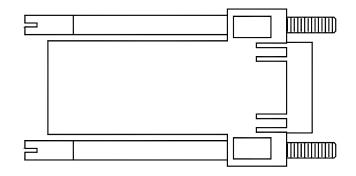


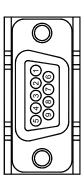
Communication Cable, G3 / Modular Controller / Data Station Plus - RS232

- G3 / Modular Controller / Data Station Plus / Paradigm programming with PC
- G3 / Modular Controller / Data Station Plus / Paradigm communications with PC
- G3 / Modular Controller / Data Station Plus / Paradigm unit-to-unit communications
- G3 / Modular Controller / Data Station Plus / Paradigm to ICM5 communications

CBLPROG0 - 10' long









Connections			
FROM RLC UNIT	Name	CONNECTER PINOUT	
		RJ12	DB9 FEMALE
1	CTS	1	7
2	Rx	2	3
3	COMM	3	5
4	COMM	4	1
5	Tx	5	2
6	RTS	6	8



The above table denotes the pin names of the RS232 port. When connecting, the pin name at the RS232 port is connected to the opposite of that pin name at the destination device.